

Angle Sensor non-contacting

Series RSC2800 Model 600



Special features

- non-contacting, magnetic
- electrical range 30° up to 180° in 10°-steps programmable
- available with push-on coupling or marked shaft
- simple mounting
- protection class IP54 or IP65
- long life
- internal resolution 12 Bit
- independent linearity ±0.5 %
- output signal redundant

The contactless sensor utilizes the orientation of a magnetic field for the determination of the measurement angle.

Therefore, a magnet is attached to the sensor shaft, the magnetic field orientation is captured with an integrated circuit. An analogue output signal represents the calculated angle.

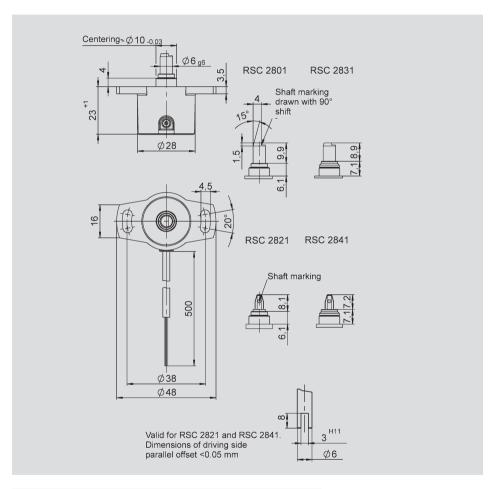
The housing is made of a special high grade temperatureresistant plastic material. Fixings are in the form of elongated slots which allow simplicity in mounting together with ease of mechanical adjustment.

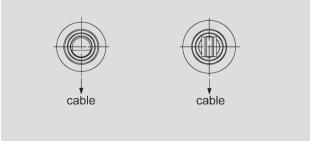
The special backlash-free push-on coupling ensures extremely quick and simple installation. The transducer is not sensitive to either dirt or dampnes.

Electrical connection is made via a shielded cable which is sealed into the housing.

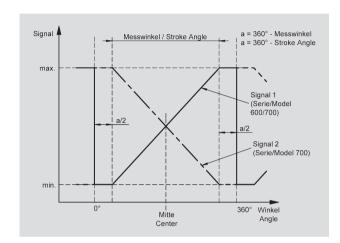
nperature resistant plastic
bearing
diameter 4.5 mm

Connect shield of conneting cable to ground.





When the shaft marking is pointing to cable, the sensor is located in an electrical center position.



Mechanical Data		
Dimensions	see dimension drawing	
Mounting	2 M4 fillister-head screws and washer	
Starting torque of mounting clamps at housing flange	400	Ncm
Mechanical travel	360 continuous	٥
Permitted shaft loading (axial and radial)		
static or dynamic force	20	N
Torque	0.5 (IP65) 0.15 (IP54)	Ncm
Maximum operational speed	120	min ⁻¹
Weight	ca. 50	g
Electrical Data		
Supply voltage Ub	5 ±0.5	VDC
Ripple	no ripple definable in case of ratiometric output	
No-load supply current	40 typical	mA
Reverse voltage	yes, only feeder	
Short circuit protection	yes	
Measuring range	0 30, 0360 (10° steps)	٥
Repeatability	≤ 0.03 of signal range	%
Independent linearity	each signal ±0.5 of signal range	%
Output signal	ratiometric (supply voltage 5V ±0.5V) load \geq 1 $k\Omega$	
TC of output signal	≤ 100	ppm/K
RH of output signal	≤ 10	ppm/%
Insulation resistance (500 VDC, 1 bar, 2s)	≥ 10	МΩ
Cable length, bare, tinned	ca. 500	mm
Cable diameter	ca. 0.14	mm ²
Environmental Data		
Temperature range	-40+85	°C
Vibration (IEC 68T2-6)	52000	Hz
	$A_{\text{max}} = 0.75$	mm
2	a _{max} = 20	g
Shock (IEC 68T2-27)	50 (11 ms)	g
Life	> 50 x 10 ⁶ (mechanical)	movem
Protection class (DIN 40050 / IEC 529) CE-conformable	IP54 or IP65 ESD EN 6100-4-2 HF-Feld EN 61000-4-3 BURST EN 61000-4-4 Conducted disturbances EN 61000-4-6 Emission test EN 55011	

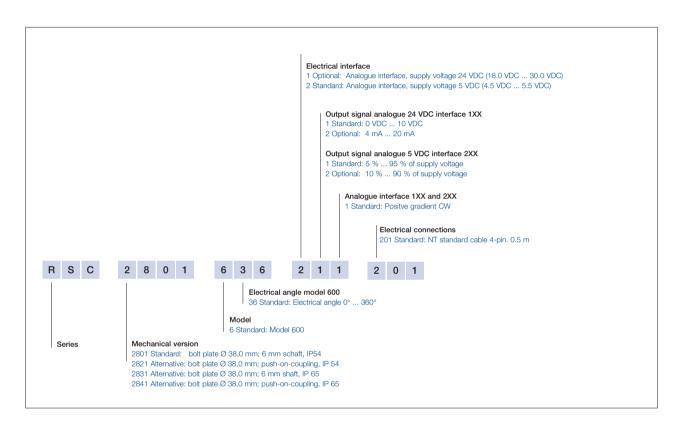
Novotechnik Messwertaufnehmer OHG

Postfach 4220 73745 Ostfildern (Ruit) Horbstraße 12 73760 Ostfildern (Ruit)

Telefon +49 711 44 89-0 Telefax +49 711 44 89-118 info@novotechnik.de www.novotechnik.de

© 09/2005 Art.-Nr.: 062 715/2 Printed in Germany

Ordering specifications



Recommended accessories

Process-controlled indicators MAP... with display